

Project

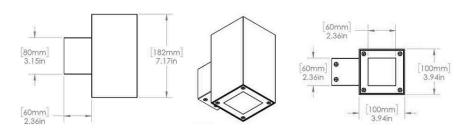
Type

Contact



KAILA 3D SS

2 Light Sources								
3" 1191 lm / per light source Rectangle Fixed Direct / Indirect, Wall Light								
Performance Options			8W (9W x 2 light	ts)	52W (26W x 2 lights)			
Source Lumens			2376 lm		5710 lm			
Delivered Lumens			1786 lm (893 x 2 lights)		2382 lm (1191 x 2 lights)			
Lumens / Watt			9 lm		46 lm			
Current		500 mA		1400 mA				
CRI/CCT Multiplier	2700°K		3000°K	3500	l°K	4000°K		
80 CRI	0.93		1.00	1.00		1.07		
95 CRI	0.69		0.75	0.81		0.87		





W2 Source	KA3DSS Model	— Wattage	—– Kelvin	— CRI	 Beam	— Lens	— Color	— Driver	— Installation	I.P. Rating
W2	KA3DSS:Kaila 3D SS	18:18W(09W x2) 26:26W(13W x2)	27:2700k 30:3000k 35:3500k 40:4000k WD:Warm Dim 1800K to 3000K RW:RGBW TD:Tunable White 2700K to 6500K (Daylight) TH:Tunable White 1800K to 4000K (Hospitality)	A:80 B:95	6:60° 3:36° 2:24° 1:10°(WD, TH, TD, and RGBW not possible with 10°)	F:Frosted X:Hex Louver + Solite L:Cross Louver + Solite P:Prismatic S:Solite C:Clear	SS:Marine Grade Stainless Steel WS:Matte White BK:Matte Black CC:Custom Color	0:No Housings N:Non-Dimmable N:Non-Dimmable () E:ELV Dimmable () Z:0-10V Dimmable to 1% Z:0-10V Dimmable to 1% () B:Bluetooth D:DALI X:DMX V:Constant Voltage Dimmable (Price does not include power supply)	00:No Housings (Option when product is installed in Low Voltage - Class 2) R0:Retro-Fit Enclosure RL:Retro-Fit for Lutron™ M0:Jbox Cover	W:Wet IP 65

Optional Emergency Backup Battery can be found on Products/<u>Accessories</u>

Generated on **04-27-2024**

Specifications

This specification Grade LED downlight offers a wide selection of LED modules options to address design requirements in the spaces it illuminates. Many additional custom options are available; please contact manufacturer for details.

LED source

Tool-free field-replaced LED module. Propriety high performance aluminum die cast heatsink for maximum LED life.

Computer-optimized reflector design. High reflected finish aluminum. Tool-free fieldinterchangeable reflectors and lens. 0-20°(O version), 0-40°(J version) vertical and 360° horizontal adjustment.

Body

316L Stainless Steel.

Trim

316L Stainless Steel.

Fixture retention

Fixture retention: Wall mounted with included bracket.

Life

Rated for 50,000 hours at 70% lumen maintenance.

Label

ETL listed for US Canada. CE labeled. CCC label available on request.

Warranty

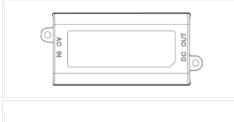
5 years limited warranty.

Wet location

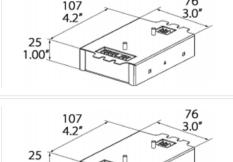
(if option is available and selected on page 1) Sealed lens and integral silicon gasket behind the trim

Dimming compatibility

Zaniboni fixture are compatible with all major dimming protocol in the industry. Please refer to zanibonilighting.com for general compatibility and wiring diagrams. Zaniboni recommends testing your unique dimming configuration as the exact full configuration (Dimmer, drivers, fixture quantities, voltage) may affect dimming performance.







T: Lutron Hi-Lume A LTE

76

120V, 50/60Hz.

For 2-wire Forward Phase Controls. Continuous dimming to 1%

Consult dimming manufacturer for installation instructions. Requires access from above on all fixtures with a cutout below 81mm.

N: Non-Dimmable

110-277V, 50/60Hz.

Economic solution for ON-OFF applications not requiring dimming.

E: ELV Dimmable

110-277V, 50/60Hz.

For ELV(Electronic Low Voltage) dimmers. Best for new construction application. Dims down to less than 10% light output(most cases). Consult dimming manufacturer for installation instructions. Must meet dimmer Minimum load Requirements.

Z: 0-10V Dimmable

110-277, 50/60Hz.

Prevalent solution on commercial projects. Integrates into a variety of building management and day lighting controls. Dims down to less than 1% light output(most cases). Must meet dimmer Minimum Load Requirements. Consult dimming manufacturer for installation instructions.

L: Lutron Hi-Lume A LDE

120-277V, 50/60Hz.

For LUTRON EcoSystem drivers only. Continuous dimming to 1%

Consult dimming manufacturer for installation instructions. Requires access from above on all fixtures with a cutout below 81mm.

N&E: Non-Dimmable & ELV Drivers

1.00

N&E: Non-Dimmable, ELV Drivers & 0-10V Dimmable

Measurements LWH in mm		LWH in inches	Measurements	LWH in mm	LWH in inches			
7W - 9W - 13W	85.5 - 38 - 27.7	3.36" - 1.49" - 1.09"	7W - 9W - 13W	85.3 - 38 - 27.7	3.36" - 1.49" - 1.09"			
18W - 26W	89 - 41 - 31.5	3.5" - 1.62" - 1.24"	18W - 26W	89 - 41 - 31.5	3.5" - 1.62" - 1.24"			
36W - 50W	89 - 41 - 31.5	3.5" - 1.62" - 1.24"	36W - 50W	138 - 47 - 32	5.43" - 1.85" - 1.25"			