

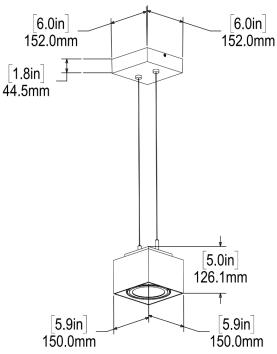


DIVA 5 PS

		5" 2572	ight Source m / per ligh ustable 20°	nt so		nt				
Performance Options			13W 18W			26W	1		[5.9in] 150.0mm	
Source Lumens			1627 lm	2056		285	5 lm			
Delivered Lumens Per Head			1157 lm	m 1929		2572	2 lm			
Lumens / Watt			39 lm 107 lm		lm 99 lr		n			
Current			350 mA	500 n	nA	700	mA			
CRI/CCT Multiplier		2700°K	3000°K	350	3500°K		00°K		CE	
80 CRI		0.93	1.00	1.00	1.00		7			
95 CRI		0.69	0.75	0.8	1	0.8	7	intertex	-	
P4	DI5PS								_	
Source	Model Wattage Kelvin			CRI	Beam	Lens	Color	Driver		
Ρ4	DI5PS:Div 5 PS	a 09:09W 13:13W 18:18W 26:26W	27:2700 30:3000 35:3500 40:4000 WD:Warm I 1800K to 30 (Not possible 18W) TD:Tunable V 2700K to 65 (Daylight TH:Tunable V 1800K to 40 (Hospitalit RW:RGBV	Com Ook White OOK White OOK Cy	A:80 B:95	6:60° 3:36° 2:24°	F:Frosted P:Prismatic C:Clear	WS:Matte White BK:Matte Black CC:Custom Color	0:No Driver (Option when product is installed in Low Voltage - Class 2) N:Non-Dimmable N:Non-Dimmable() E:ELV Dimmable E:ELV Dimmable() Z:0-10V Dimmable to 1% Z:0-10V Dimmable to 1%() L:Lutron™ (Lutron EcoSystem / Canopy for on-board ELV or 0-10V driver) B:Bluetooth D:DALI (Not possible with concrete ceiling) X:DMX (Not possible with concrete ceiling)	

Optional Emergency Backup Battery can be found on Products/Accessories

Generated on 04-27-2024



I.P.

Rating

D:Dry IP

2Ó

Installation

LI:Canopy for

Integral Driver (Canopy for Integral ELV or

0-10V driver)

R0:Retro-Fit

Enclosure RL:Retro-Fit for

Lutron™

CC:Concrete

Ceiling

Zaniboni lighting - Ph +1(727)213-0410 - Fx +1(727)683 - 9720 - zanibonilighting.com - 101 N Garden Ave Suite 230, Clearwater - FL 33755
The manufacture reserves the right to change or modify the design, dimensions, and photometric information at any time without notice. The manufacture
accepts no liability for consequential damage which is occasioned to the user based on the data provided.

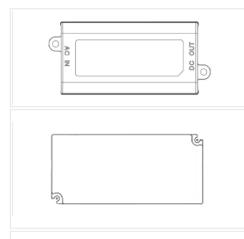
Specifications

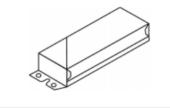
This specification Grade LED downlight offers a wide selection of LED modules options to address design requirements in the spaces it illuminates. Many additional custom options are available; please contact manufacturer for details.

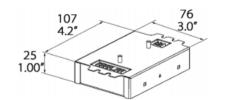
 LED source Tool-free field-replaced LED module. Propriety high performance aluminum die cast heatsink for maximum LED life. Source Computer-optimized reflector design. High reflected finish aluminum. Tool-free field-interchangeable reflectors and lens. 0-20°(O version), 0-40°(J version) vertical and 360° horizontal adjustment. Body Die-cast aluminum frame and body. 	 Trim Die-cast aluminum CNC machine finished Minimal thickness. White can be field painted to match adjacent finishes. Fixture retention Two torsion springs hold the fixture tight to the ceiling accommodating ceiling thickness from 1/16" to 1". Special springs for thicker ceiling available on request. Life Rated for 50,000 hours at 70% lumen maintenance.	Label ETL listed for US Canada. CE labeled. CCC label available on request. Warranty 5 years limited warranty. Wet location (if option is available and selected on page 1) Sealed lens and integral silicon gasket behind the trim.
--	--	--

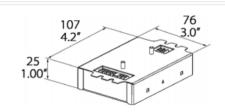
Dimming compatibility

Zaniboni fixture are compatible with all major dimming protocol in the industry. Please refer to <u>zanibonilighting.com</u> for general compatibility and wiring diagrams. Zaniboni recommends testing your unique dimming configuration as the exact full configuration (Dimmer, drivers, fixture quantities, voltage) may affect dimming performance.









N: Non-Dimmable

110-277V, 50/60Hz.

Economic solution for ON-OFF applications not requiring dimming.

E: ELV Dimmable

110-277V, 50/60Hz.

For ELV(Electronic Low Voltage) dimmers. Best for new construction application. Dims down to less than 10% light output(most cases). Consult dimming manufacturer for installation instructions. Must meet dimmer Minimum load Requirements.

Z: 0-10V Dimmable

110-277, 50/60Hz.

Prevalent solution on commercial projects. Integrates into a variety of building management and day lighting controls. Dims down to less than 1% light output(most cases). Must meet dimmer Minimum Load Requirements. Consult dimming manufacturer for installation instructions.

L: Lutron Hi-Lume A LDE

120-277V, 50/60Hz.

For LUTRON EcoSystem drivers only. Continuous dimming to 1% Consult dimming manufacturer for installation instructions. Requires access from above on all fixtures with a cutout below 81mm.

T: Lutron Hi-Lume A LTE

120V, 50/60Hz.

For 2-wire Forward Phase Controls. Continuous dimming to 1% Consult dimming manufacturer for installation instructions. Requires access from above on all fixtures with a cutout below 81mm.

N&E: Non-Dimmable & ELV Drivers

N&E: Non-Dimmable, ELV Drivers & 0-10V Dimmable

all non binnable a	EEV DIIVEIS		The second			
Measurements	LWH in mm	LWH in inches	Measurements	LWH in mm	LWH in inches	
7W - 9W - 13W	85.5 - 38 - 27.7	3.36" - 1.49" - 1.09"	7W - 9W - 13W	85.3 - 38 - 27.7	3.36" - 1.49" - 1.09"	
18W - 26W	89 - 41 - 31.5	3.5" - 1.62" - 1.24"	18W - 26W	89 - 41 - 31.5	3.5" - 1.62" - 1.24"	
36W - 50W	89 - 41 - 31.5	3.5" - 1.62" - 1.24"	36W - 50W	138 - 47 - 32	5.43" - 1.85" - 1.25"	

Zaniboni lighting - Ph +1(727)213-0410 - Fx +1(727)683 - 9720 - zanibonilighting.com - 101 N Garden Ave Suite 230, Clearwater - FL 33755 The manufacture reserves the right to change or modify the design, dimensions, and photometric information at any time without notice. The manufacture accepts no liability for consequential damage which is occasioned to the user based on the data provided.

2