

Project	
Туре	
Contact	



		CUT	-OUT		
			50mm		
		3.	76in		
				Max Height: [137 5.43in	7.92mm]
				Min Height: [94.7 3.73in	742mm]
				least -	
3W			55mm		
)32 lm			53in		
575 lm	-		3mm] 06in		
3 lm		1.	0011		
)0 mA					
1000°K			* ERICAL		
.07		» C E 🕻			
).87	Intertek				
			_	_	
Beam	Lens	Color	Driver	Installation	I.P. Rating
6:60° 3:36° 2:24° :10°(WD, ł, TD, and GBW not	F:Frosted X:Hex Louver + Solite L:Cross Louver + Solite	WS:Matte White BK:Matte Black WK:White Trim / Black	0:No Driver N:Non-Dimmable E:ELV Dimmable Z:0-10V Dimmable to 1%	00:No Housings (Option when product is installed in Low Voltage - Class 2) D0:Class 2, Non-IC	D:Dry IP 20 W:Wet IP 65

LUNA 3 AQ 1 Light Sources

1575 lm / per light source

3" |

		Squ	iare	Fixe	ed Do	wnligł	nt				~~		
Performa	ance Optior	าร	9	W		13W		18W			55mm 53in		
Source Lu	umens		1	188	lm	1563 lm		2032 lm					
Delivered	d Lumens		8	863 lr	m	1135 lm		1575 lm	-		3mm 06in		
Lumens /	/ Watt		1	14 lr	m	104 lm		98 lm					
Current			2	250 m	nA	350 mA		500 mA					
CRI/CCT I	Multiplier	2700)°K	30	000°K	3500	۶κ	4000°K			* EMERICA		
80 CRI		0.93		1.	.00	1.00		1.07		• C E]			
95 CRI		0.69		0.	.75	0.81		0.87	Intertek				
D2	LU3A	Q				-				_	_		
Source	Mode	el	Watta	ge	Kelv	in	CRI	Beam	Lens	Color	Driver	Installation	I.P. Rating
D2	LU3AQ:LI 3 AQ		09:09W 13:13W 18:18W	1	27:27 30:30 35:35 40:40 WD:Warn 1800K to (Not po: with 1 RW:RG TD:Tun White 27 6500K (Da TH:Tun White 18 4000 (Hospit	00k 00k 00k n Dim 3000K ssible 8W) iBW able 00K to aylight) able 00K to 0K	A:80 B:95	6:60° 3:36° 2:24° 1:10°(WD, TH, TD, and RGBW not possible with 10°)	F:Frosted X:Hex Louver + Solite L:Cross Louver + Solite P:Prismatic S:Solite C:Clear	WS:Matte White BK:Matte Black WK:White Trim / Black Splay BP:Black Pearl SN:Satin Nickel BZ:Bronze CC:Custom Color	0:No Driver N:Non-Dimmable E:ELV Dimmable Z:0-10V Dimmable to 1% B:Bluetooth L:Lutron™ (Lutron EcoSystem) D:DALI X:DMX V:Constant Voltage Dimmable (Price does not include power supply)	00:No Housings (Option when product is installed in Low Voltage - Class 2) D0:Class 2, Non-IC E0:Airtight Enclosure F0:Chicago Plenum G0:Title 24 for Residential R0:Retro-Fit Enclosure RL:Retro-Fit for Lutron™ A0:Class 1, IC B0:Class 1, Non-IC	D:Dry IP 20 W:Wet IP 65

Optional Emergency Backup Battery can be found on Products/<u>Accessories</u>

Generated on 04-29-2024

Specifications

This specification Grade LED downlight offers a wide selection of LED modules options to address design requirements in the spaces it illuminates. Many additional custom options are available; please contact manufacturer for details.

 LED source Tool-free field-replaced LED module. Propriety high performance aluminum die cast heatsink for maximum LED life. Source Computer-optimized reflector design. High reflected finish aluminum. Tool-free field-interchangeable reflectors and lens. 0-20°(O version), 0-40°(J version) vertical and 360° horizontal adjustment. Body Die-cast aluminum frame and body. 	 Trim Die-cast aluminum CNC machine finished Minimal thickness. White can be field painted to match adjacent finishes. Fixture retention Two torsion springs hold the fixture tight to the ceiling accommodating ceiling thickness from 1/16" to 1". Special springs for thicker ceiling available on request. Life Rated for 50,000 hours at 70% lumen maintenance.	Label ETL listed for US Canada. CE labeled. CCC label available on request. Warranty 5 years limited warranty. Wet location (if option is available and selected on page 1) Sealed lens and integral silicon gasket behind the trim.
--	--	--

Dimming compatibility

Zaniboni fixture are compatible with all major dimming protocol in the industry. Please refer to <u>zanibonilighting.com</u> for general compatibility and wiring diagrams. Zaniboni recommends testing your unique dimming configuration as the exact full configuration (Dimmer, drivers, fixture quantities, voltage) may affect dimming performance.









N: Non-Dimmable

110-277V, 50/60Hz.

Economic solution for ON-OFF applications not requiring dimming.

E: ELV Dimmable

110-277V, 50/60Hz.

For ELV(Electronic Low Voltage) dimmers. Best for new construction application. Dims down to less than 10% light output(most cases). Consult dimming manufacturer for installation instructions. Must meet dimmer Minimum load Requirements.

Z: 0-10V Dimmable

110-277, 50/60Hz.

Prevalent solution on commercial projects. Integrates into a variety of building management and day lighting controls. Dims down to less than 1% light output(most cases). Must meet dimmer Minimum Load Requirements. Consult dimming manufacturer for installation instructions.

L: Lutron Hi-Lume A LDE

120-277V, 50/60Hz.

For LUTRON EcoSystem drivers only. Continuous dimming to 1% Consult dimming manufacturer for installation instructions. Requires access from above on all fixtures with a cutout below 81mm.

T: Lutron Hi-Lume A LTE

120V, 50/60Hz.

For 2-wire Forward Phase Controls. Continuous dimming to 1% Consult dimming manufacturer for installation instructions. Requires access from above on all fixtures with a cutout below 81mm.

N&E: Non-Dimmable & ELV Drivers

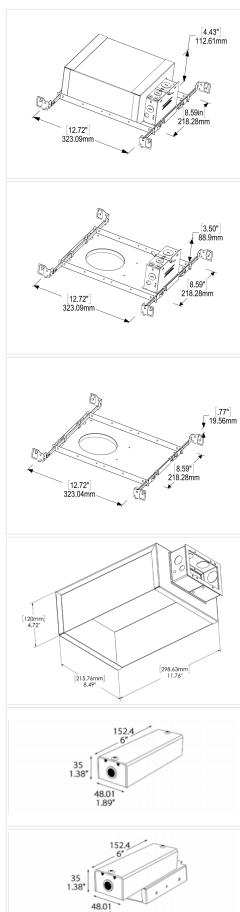
N&E: Non-Dimmable, ELV Drivers & 0-10V Dimmable

all non binnable a	EEV DIIVEIS					
Measurements LWH in mm		LWH in inches	Measurements	LWH in mm	LWH in inches	
7W - 9W - 13W	85.5 - 38 - 27.7	3.36" - 1.49" - 1.09"	7W - 9W - 13W	85.3 - 38 - 27.7	3.36" - 1.49" - 1.09"	
18W - 26W	89 - 41 - 31.5	3.5" - 1.62" - 1.24"	18W - 26W	89 - 41 - 31.5	3.5" - 1.62" - 1.24"	
36W - 50W	89 - 41 - 31.5	3.5" - 1.62" - 1.24"	36W - 50W	138 - 47 - 32	5.43" - 1.85" - 1.25"	

Zaniboni lighting - Ph +1(727)213-0410 - Fx +1(727)683 - 9720 - zanibonilighting.com - 101 N Garden Ave Suite 230, Clearwater - FL 33755 The manufacture reserves the right to change or modify the design, dimensions, and photometric information at any time without notice. The manufacture accepts no liability for consequential damage which is occasioned to the user based on the data provided.

2

Enclosures



A0: Class 1, IC

For installation in ceilings with insulation. Driver "on board".

B0: Class 1, Non-IC

For installation in ceilings with no insulation or spray foam. Driver "on board". National or municipal codes must be followed regarding set back of thermal insulating material from fixture. Fixture are not designed for direct contact with thermal insulation.

D0: Class 2, Non-IC

For installation on ceiling without insulation

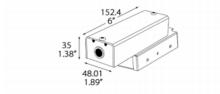
National or municipal codes must be followed regarding set back of thermal insulating material from fixture. Fixture are not designed for direct contact with thermal insulation. Driver must be remote.

E0: Airtight Enclosure For installation were AT(Air-Tight) standards is required. F0: Chicago Plenum

Enclosure complies with Chicago Plenum requirements.

G0: Title 24 for Residential

Enclosure complies with California Title 24 requirements for specific residential applications. Please consult with your local inspector



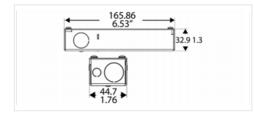
R0: Retro Fit-Enclosure

Available in assorted cutout sizes for easy installation of light fixture. For installation in plaster or t-bar ceilings.

National or municipal codes must be followed regarding set back of thermal insulating material from fixture. Fixture are not designed for direct contact with thermal insulation. 2.25" ceiling clearance will be needed to fit a retro fit box.

RL: Retro Fit-Enclosure Coupled With Lutron HI-Lume Driver

When the Retro-Fit Enclosures is paired with any Lutron Driver, the Lutron Driver will be mounted atop the Retro-Fit enclosure with the line voltage connection inside the junction box. Requires access from above on all fixtures with a cutout below 104mm.



RM: Retro-Fit Mini

Used with our 1" aperture Lunas&Albas.

National or municipal codes must be followed regarding set back of thermal insulating material from fixture. Fixture are not designed for direct contact with thermal insulation.