

Requires Remote Driver

Type



DALIA 2 Q 1 Light Sources

| 2" 617 lm / per light source Square Fixed Step Light, Uplight | | | | | | |
|--|--------|--------|--------|--------|--|--|
| Performance Options | 3W | | | 7W | | |
| Source Lumens | 404 lm | 404 lm | | 685 lm | | |
| Delivered Lumens | 370 lm | 370 lm | | 617 lm | | |
| Lumens / Watt | 123 lm | 123 lm | | 88 lm | | |
| Current | 350 m/ | Ą | 700 mA | | | |
| CRI/CCT Multiplier 2700°K | 3000°K | 3500°K | | 4000°K | | |

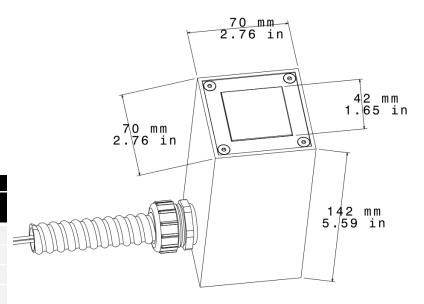
1.00

1.00

0.81

1.07

0.87





| G1 | DAL2Q | | | | _ | _ | _ | _ | _ | |
|--------|--------------------|------------------|--|--------------|--|--|--|--|--|----------------|
| Source | Model | Wattage | Kelvin | CRI | Beam | Lens | Color | Driver | Installation | I.P. Rating |
| G1 | DAL2Q:Dalia 2 Q | 03:03W 07:07W | 27:2700k 30:3000k 35:3500k 40:4000k WD:Warm Dim 1800K to 3000K (Not possible with 3W) TD:Tunable White 2700K to 6500K (Daylight) TH:Tunable White 1800K to 4000K (Hospitality) RW:RGBW | A:80 B:95 | 6:60° 3:36° 2:24° 1:10°(WD, TH, TD, and RGBW not possible with 10°) | F:Frosted X:Hex Louver + Solite L:Cross Louver + Solite P:Prismatic S:Solite C:Clear | SS:Marine Grade Stainless Steel WS:Matte White BK:Matte Black CC:Custom Color | 0:No Driver Z:0-10V Dimmable to 1% E:ELV Dimmable L:Lutron™ (Lutron EcoSystem) N:Non-Dimmable D:DALI X:DMX V:Constant Voltage Dimmable (Price does not include power supply) | 00:No Housings (Option when product is installed in Low Voltage - Class 2) R:RETRO-FIT RL:Retro-Fit for Lutron™ | W:Wet IP 67 |

Optional Emergency Backup Battery can be found on Products/<u>Accessories</u>

Generated on 04-27-2024

Dalia drivers must be remote mounted

80 CRI

95 CRI

0.93

0.69

Specifications

This specification Grade LED downlight offers a wide selection of LED modules options to address design requirements in the spaces it illuminates. Many additional custom options are available; please contact manufacturer for details.

LED source

Tool-free field-replaced LED module. Propriety high performance aluminum die cast heatsink for maximum LED life.

Source

Computer-optimized reflector design. High reflected finish aluminum. Tool-free field-interchangeable reflectors and lens. 0-20°(O version), 0-40°(J version) vertical and 360° horizontal adjustment.

Body

Die-cast aluminum frame and body.

Trim

Die-cast aluminum CNC machine finished Minimal thickness. White can be field painted to match adjacent finishes.

Fixture retention

Two torsion springs hold the fixture tight to the ceiling accommodating ceiling thickness from 1/16" to 1". Special springs for thicker ceiling available on request.

Life

Rated for 50,000 hours at 70% lumen maintenance.

Label

ETL listed for US Canada. CE labeled. CCC label available on request.

Warranty

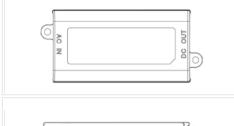
5 years limited warranty.

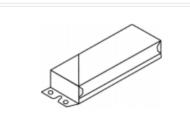
Wet location

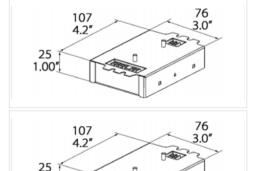
(if option is available and selected on page 1) Sealed lens and integral silicon gasket behind the trim.

Dimming compatibility

Zaniboni fixture are compatible with all major dimming protocol in the industry. Please refer to <u>zanibonilighting.com</u> for general compatibility and wiring diagrams. Zaniboni recommends testing your unique dimming configuration as the exact full configuration (Dimmer, drivers, fixture quantities, voltage) may affect dimming performance.







N&E: Non-Dimmable & ELV Drivers

1.00

N: Non-Dimmable

110-277V, 50/60Hz.

Economic solution for ON-OFF applications not requiring dimming.

E: ELV Dimmable

110-277V, 50/60Hz.

For ELV(Electronic Low Voltage) dimmers. Best for new construction application. Dims down to less than 10% light output(most cases). Consult dimming manufacturer for installation instructions. Must meet dimmer Minimum load Requirements.

Z: 0-10V Dimmable

110-277, 50/60Hz.

Prevalent solution on commercial projects. Integrates into a variety of building management and day lighting controls. Dims down to less than 1% light output(most cases). Must meet dimmer Minimum Load Requirements. Consult dimming manufacturer for installation instructions.

L: Lutron Hi-Lume A LDE

120-277V, 50/60Hz.

For LUTRON EcoSystem drivers only. Continuous dimming to 1%

Consult dimming manufacturer for installation instructions. Requires access from above on all fixtures with a cutout below 81mm.

T: Lutron Hi-Lume A LTE

120V, 50/60Hz.

For 2-wire Forward Phase Controls. Continuous dimming to 1%

Consult dimming manufacturer for installation instructions. Requires access from above on all fixtures with a cutout below 81mm.

N&E: Non-Dimmable, ELV Drivers & 0-10V Dimmable

| The state of the s | EET BITTOIS | | The state of the s | | | |
|--|------------------|-----------------------|--|------------------|-----------------------|--|
| Measurements | LWH in mm | LWH in inches | Measurements | LWH in mm | LWH in inches | |
| 7W - 9W - 13W | 85.5 - 38 - 27.7 | 3.36" - 1.49" - 1.09" | 7W - 9W - 13W | 85.3 - 38 - 27.7 | 3.36" - 1.49" - 1.09" | |
| 18W - 26W | 89 - 41 - 31.5 | 3.5" - 1.62" - 1.24" | 18W - 26W | 89 - 41 - 31.5 | 3.5" - 1.62" - 1.24" | |
| 36W - 50W | 89 - 41 - 31.5 | 3.5" - 1.62" - 1.24" | 36W - 50W | 138 - 47 - 32 | 5.43" - 1.85" - 1.25" | |