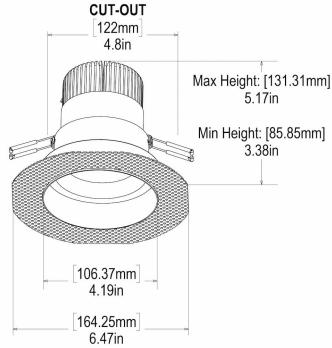


# **STELLA 4**

		1	Lig	ght Source	es					8	
				n / per lig ïxed   Dc							
Performance Opt	tions		9V	V	13V	V		18W			4
Source Lumens			11	58 lm	152	4 lm		2032 lm			
Delivered Lumen	s		70	)8 lm	118	1 lm		1575 lm		<b>V</b>	
Lumens / Watt			93	3 lm	108	lm		98 lm			
Current			25	50 mA	350	) mA		500 mA			
CRI/CCT Multiplie	er 27	700°K		3000°K	3	3500°K		4000°K		(	<b>A</b>
80 CRI	0.	.93		1.00	1	1.00		1.07		)。 ī	
95 CRI	0.	.69		0.75	C	).81		0.87			
D3 STEI	L4										
Source Mod	lel	Watta	ge	Kelvir	۱	CRI	E	Beam	Lens		Color
D3 STEL4:S 4	Stella	09:09W 13:13W 18:18W		27:2700 30:3000 35:3500 40:4000 WD:Warm 1800K to 31 (Not poss with 18V RW:RGB TD:Tunal White 2700 6500K (Day TH:Tunal White 1800 4000K (Hospital	)k )k Dim 000K ible W) W ble DK to ble DK to	( )	TH RC P	6:60° 3:36° 2:24° 10°(WD, , TD, and 5BW not ossible rith 10°)	F:Frostec X:Hex Louv + Solite L:Cross Louver + Solite P:Prismat S:Solite C:Clear	ver	WS:Matt White BK:Matt Black WK:Whit Trim / Bla Splay BP:Black P SN:Sati Nickel BZ:Bron: CC:Custo Color

# Project Туре Contact



CE

D3	STEL4		_		_	_	_			
ource	Model	Wattage	Kelvin	CRI	Beam	Lens	Color	Driver	Installation	I.P. Rating
3	STEL4:Stella 4	09:09W 13:13W 18:18W	27:2700k 30:3000k 35:3500k 40:4000k WD:Warm Dim 1800K to 3000K (Not possible with 18W) RW:RGBW TD:Tunable White 2700K to 6500K (Daylight) TH:Tunable White 1800K to 4000K (Hospitality)	A:80 B:95	6:60° 3:36° 2:24° 1:10°(WD, TH, TD, and RGBW not possible with 10°)	F:Frosted X:Hex Louver + Solite L:Cross Louver + Solite P:Prismatic S:Solite C:Clear	WS:Matte White BK:Matte Black WK:White Trim / Black Splay BP:Black Pearl SN:Satin Nickel BZ:Bronze CC:Custom Color	0:No Driver N:Non-Dimmable E:ELV Dimmable to 1% B:Bluetooth L:Lutron™ (Lutron EcoSystem ) D:DALI X:DMX	00:No Housings (Option when product is installed in Low Voltage - Class 2) D0:Class 2, Non-IC E0:Airtight Enclosure F0:Chicago Plenum G0:Title 24 for Residential R0:Retro-Fit Enclosure RL:Retro-Fit for Lutron™ A0:Class 1, IC B0:Class 1, Non-IC	D:Dry IF 20 W:Wet IP 65

Optional Emergency Backup Battery can be found on Products/Accessories

Generated on 04-28-2024

1

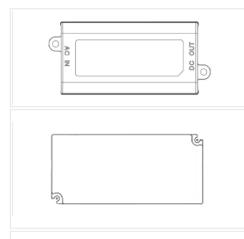
# **Specifications**

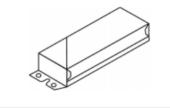
This specification Grade LED downlight offers a wide selection of LED modules options to address design requirements in the spaces it illuminates. Many additional custom options are available; please contact manufacturer for details.

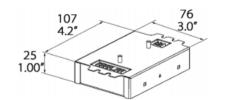
<ul> <li>LED source</li> <li>Tool-free field-replaced LED module. Propriety high performance aluminum die cast heatsink for maximum LED life.</li> <li>Source</li> <li>Computer-optimized reflector design. High reflected finish aluminum. Tool-free field-interchangeable reflectors and lens. 0-20°(O version), 0-40°(J version) vertical and 360° horizontal adjustment.</li> <li>Body</li> <li>Die-cast aluminum frame and body.</li> </ul>	<ul> <li>Trim Die-cast aluminum CNC machine finished Minimal thickness. White can be field painted to match adjacent finishes. Fixture retention Two torsion springs hold the fixture tight to the ceiling accommodating ceiling thickness from 1/16" to 1". Special springs for thicker ceiling available on request. Life Rated for 50,000 hours at 70% lumen maintenance.</li></ul>	Label ETL listed for US Canada. CE labeled. CCC label available on request. Warranty 5 years limited warranty. Wet location (if option is available and selected on page 1) Sealed lens and integral silicon gasket behind the trim.
--	--	--

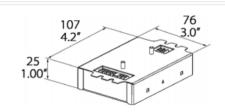
### **Dimming compatibility**

Zaniboni fixture are compatible with all major dimming protocol in the industry. Please refer to <u>zanibonilighting.com</u> for general compatibility and wiring diagrams. Zaniboni recommends testing your unique dimming configuration as the exact full configuration (Dimmer, drivers, fixture quantities, voltage) may affect dimming performance.









# N: Non-Dimmable

110-277V, 50/60Hz.

Economic solution for ON-OFF applications not requiring dimming.

# E: ELV Dimmable

110-277V, 50/60Hz.

For ELV(Electronic Low Voltage) dimmers. Best for new construction application. Dims down to less than 10% light output(most cases). Consult dimming manufacturer for installation instructions. Must meet dimmer Minimum load Requirements.

### Z: 0-10V Dimmable

110-277, 50/60Hz.

Prevalent solution on commercial projects. Integrates into a variety of building management and day lighting controls. Dims down to less than 1% light output(most cases). Must meet dimmer Minimum Load Requirements. Consult dimming manufacturer for installation instructions.

#### L: Lutron Hi-Lume A LDE

120-277V, 50/60Hz.

For LUTRON EcoSystem drivers only. Continuous dimming to 1% Consult dimming manufacturer for installation instructions. Requires access from above on all fixtures with a cutout below 81mm.

#### T: Lutron Hi-Lume A LTE

120V, 50/60Hz.

For 2-wire Forward Phase Controls. Continuous dimming to 1% Consult dimming manufacturer for installation instructions. Requires access from above on all fixtures with a cutout below 81mm.

#### N&E: Non-Dimmable & ELV Drivers

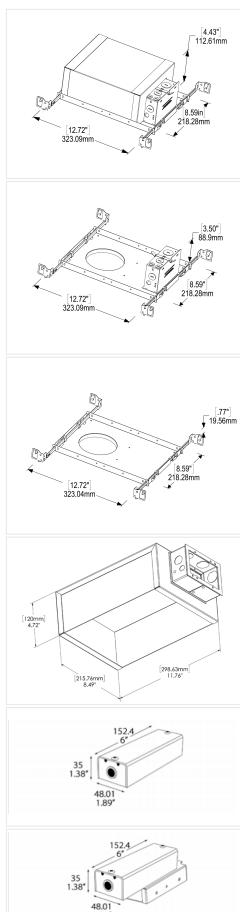
N&E: Non-Dimmable, ELV Drivers & 0-10V Dimmable

all non binnable a	EEV DIIVEIS							
Measurements LWH in mm		LWH in inches	Measurements	LWH in mm	LWH in inches			
7W - 9W - 13W	85.5 - 38 - 27.7	3.36" - 1.49" - 1.09"	7W - 9W - 13W	85.3 - 38 - 27.7	3.36" - 1.49" - 1.09"			
18W - 26W	89 - 41 - 31.5	3.5" - 1.62" - 1.24"	18W - 26W	89 - 41 - 31.5	3.5" - 1.62" - 1.24"			
36W - 50W	89 - 41 - 31.5	3.5" - 1.62" - 1.24"	36W - 50W	138 - 47 - 32	5.43" - 1.85" - 1.25"			

Zaniboni lighting - Ph +1(727)213-0410 - Fx +1(727)683 - 9720 - zanibonilighting.com - 101 N Garden Ave Suite 230, Clearwater - FL 33755 The manufacture reserves the right to change or modify the design, dimensions, and photometric information at any time without notice. The manufacture accepts no liability for consequential damage which is occasioned to the user based on the data provided.

2

### **Enclosures**



# A0: Class 1, IC

For installation in ceilings with insulation. Driver "on board".

### **B0:** Class 1, Non-IC

For installation in ceilings with no insulation or spray foam. Driver "on board". National or municipal codes must be followed regarding set back of thermal insulating material from fixture. Fixture are not designed for direct contact with thermal insulation.

#### D0: Class 2, Non-IC

For installation on ceiling without insulation

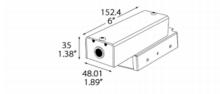
National or municipal codes must be followed regarding set back of thermal insulating material from fixture. Fixture are not designed for direct contact with thermal insulation. Driver must be remote.

# **E0:** Airtight Enclosure For installation were AT(Air-Tight) standards is required. F0: Chicago Plenum

Enclosure complies with Chicago Plenum requirements.

#### **G0:** Title 24 for Residential

Enclosure complies with California Title 24 requirements for specific residential applications. Please consult with your local inspector



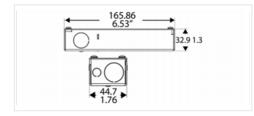
#### **R0:** Retro Fit-Enclosure

Available in assorted cutout sizes for easy installation of light fixture. For installation in plaster or t-bar ceilings.

National or municipal codes must be followed regarding set back of thermal insulating material from fixture. Fixture are not designed for direct contact with thermal insulation. 2.25" ceiling clearance will be needed to fit a retro fit box.

### **RL:** Retro Fit-Enclosure Coupled With Lutron HI-Lume Driver

When the Retro-Fit Enclosures is paired with any Lutron Driver, the Lutron Driver will be mounted atop the Retro-Fit enclosure with the line voltage connection inside the junction box. Requires access from above on all fixtures with a cutout below 104mm.



#### **RM:** Retro-Fit Mini

Used with our 1" aperture Lunas&Albas.

National or municipal codes must be followed regarding set back of thermal insulating material from fixture. Fixture are not designed for direct contact with thermal insulation.